in My Classicon

Listen, look and say.




















1:03

Listen, find and say.

3

Play a game.

4 Unit 1 vocabulary (classroom activities)

M01_BE_SB_L02GLB_0561_U01.indd 4 04/12/2013 14:38



Listen and sing. Then look at 1 and find.

Here's My Classroom!

Look! Here's my classroom.
And here are my friends!
Peter, Sarah and Timothy,
Penny, Jack and Jen!

Peter is cutting paper.
Penny is writing her name.
Sarah is listening to a story
And Jack is playing a game.

Timothy is counting.

Jen is gluing.

We have fun and learn a lot.

What are your friends doing?



1:07

Listen and find in 1. Then say.

6 Look at 1. Ask and answer.



What's she doing?

She's colouring.



What can we write? What can we count?

song/vocabulary Unit 1 5

Story


1:09

Listen and read. How many Marias are there?









6 Unit 1



- 8 Look at the story. Then match.
 - 1 She's cutting paper.
 - 2 She's gluing pictures.
 - **3** She's using the computer.
 - 4 She's writing on the board.



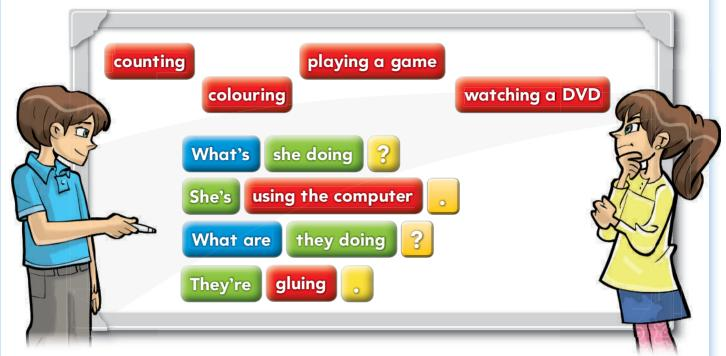


Are there any girls called Maria in your class? How many?
How many children are there with the same name? What are the names?

Language in Action



Listen. Help Jamie and Jenny make sentences.



Look and write.





- **1** What's he _____? He's _____ his name.
- 2 What's she _____ _____ a picture.





- _____ they _____?

____ to a story.

_____ paper.

8 Unit 1 language practice (What's she doing? She's using the computer.)

M01_BE_SB_L02GLB_0561_U01.indd 8 04/12/2013 14:39

Language in Action



Listen and stick. Then say.



Look at 11. Ask and answer. Use How many.

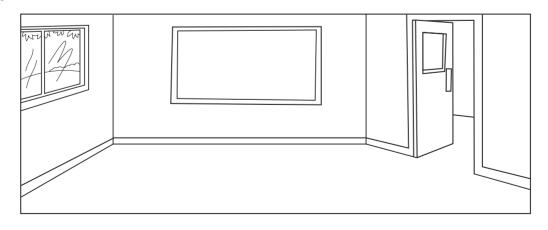


How many computers are there?

There are two computers.



Draw and write. Use There's or There are.



language practice (How many computers are there? There are two computers.) Unit 1 9

Content Connection

Maths



Look, listen and repeat.

twelve

thirteen

fourteen

fifteen

seventeen eighteen

nineteen

twenty

sixty

seventy

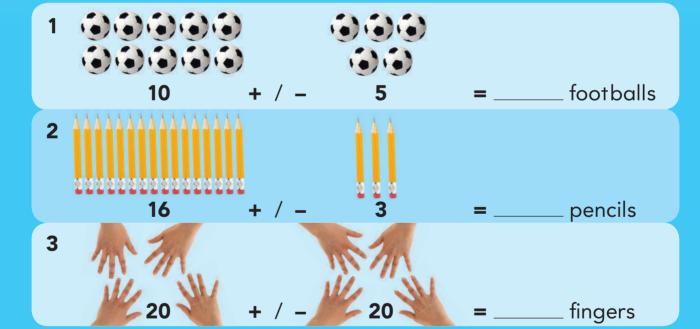
eighty

ninety one hundred



Look, listen and circle + or -. Then answer.







How many children are there in your class? How old is your grandma or grandad?

10 Unit 1



16 Listen and circle.

- 1 17 / 70
- 3 89 / 69
- 5 477 / 277

- 2 59 / 95
- 4 81 / 88
- 6 28 / 22




Count and write. Then listen and check.



2 14+6=

PROJECT

Make a Maths poster. Then present it to the class.



Ten pens plus five pens equals fifteen pens.





12 Unit 1 values

M01_BE_SB_L02GLB_0561_U01.indd 12 04/12/2013 14:40



Listen, look and repeat.

1 th

2 th



Listen and find. Then say.





Listen and blend the sounds.

1 th-e the

both **3** b-o-th

5 p-a-th path

then **2** th-e-n

with **4** w-i-th

6 M-a-th-s Maths



Underline th and th. Then listen and chant.

There are three crocodiles In the bath.

They've got thin mouths But big teeth! Look out! Look out!



04/12/2013 14:40

Review



Listen and find. Say Picture 1 or Picture 2. Then ask and answer.

Picture 1



Picture 2





In Picture 1, what are they doing?

In Picture 1, they're playing a game.



14 Unit 1 review

M01_BE_SB_L02GLB_0561_U01.indd 14 04/12/2013 14:40

26 Look and write.



shapes.



her name.



to a story.



4 _____ a DVD.




5 a picture.



his fingers.

27 Count and write. Use There's or There are.





	rulers.

____rubber.

3 _____

_____ marker pens.

I Can

- talk about what people are doing in the classroom.
- count to 100.
 - talk about taking turns.