# Q Our world

How can I create a nature scrapbook?

**1** Look, choose and write.

bridge down up







**2** Choose and write.

## CODE CRACKER

bat bird owl porcupine river rock snake sun

I look up!	Nook down!			
I can see a / an / the				

3 the Choose and complete. Then listen and check.

The trees are g\_\_\_\_\_\_. Don't look d\_\_\_\_\_\_.

The sky is b\_\_\_\_\_\_. Look, look at the sky!

I'm having fun in the trees with The t\_\_\_\_\_ are high.

y\_\_\_\_\_\_! The s\_\_\_\_\_ is, too.

Climb up, climb u\_\_\_\_\_. I'm having f\_\_\_\_\_ in the

Climb up, climb very high! trees with y\_\_\_\_\_!

## Are you up in a tree?

**VOCABULARY** 

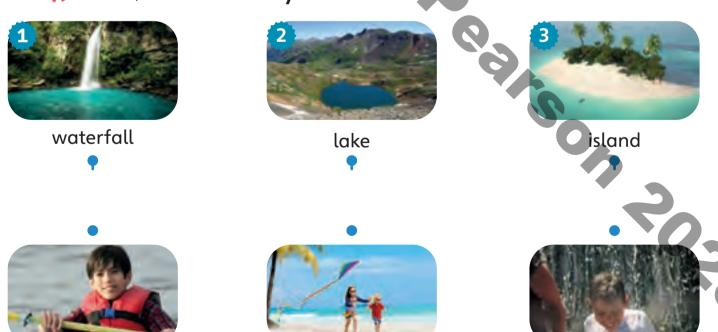
I will learn nature and direction words.



bridge flower forest hill path rock tree



## 2 🎉 Look, listen and say. Then match.





## Language lab 1

**GRAMMAR 1: WALK / DON'T WALK** 



I will understand and give instructions.



Don't turn left Don't turn right Go straight on Turn left Turn right



**2** Follow, find and write.

## CODE CRACKER

- a farm b school
  - shop d museum
- e library f playground
- g swimming pool h café

#### Where are you?

- **1** Go straight on for five squares.
- 2 Go straight on for seven squares, turn left, go straight on for three squares. You are here
- 3 Go straight on for six squares, turn right, go straight on for two squares.
- 4 Go straight on for eight squares, turn right, go straight on for four squares.



3 How do you get there? Look at 2. Circle and write.

Go straight on Turn

The swimming pool

Go \_\_\_\_\_ for squares. Turn left / right . \_\_\_\_\_ straight on for squares.

The museum

Go \_\_\_\_\_ for squares. left / <mark>right</mark> . straight on for squares.

4 Now add more letters to 2 and tell a partner where to go.

Go straight on for ... squares. Turn .... Where are you?

Make a stop sign. Then play the Dance! Stop! game.



## **Story** lab

**READING** 

I will read a story about helping others.

Up and down!

Look, choose and complete.

bridge forest that This

Wow! \_\_\_\_\_\_is an amazing \_\_\_\_!

Look at \_\_\_\_\_!

bridge going Me on too



castle fantastic farm our school

It's	here!	
	can see	
And the	and the	<u>]</u> !
**************************************	····	****

Which words are in the story? Tick ✓ or cross ☒.

goat	house	
down	fantastic	
forest	ир	
trampoline	amazing	
cake	farm	

## **3** Order and write.

Milly!, done Well down Come

the Get trampoline jump with Let's Milly!

## Read and tick 🗹 .

Who	The children	Milly	Miss Kelly	Mrs Hay	Mr Mud
likes the forest?					
climbs up?	6)-				
climbs down?					
has got a lot					
of food?					
jumps down?					
jumps on the					
trampoline?			3)		
helps Milly?					

## **5** Look, read and circle.

Milly / Mrs Hay has got a lot of food. She's got bread / rice , apples / cheese and biscuits / ice cream. The children are very happy / sad.

6 What happens next? 5 page 128



## **Phonics** lab

S, SH, J AND CH

I will learn the s, sh, j and ch sounds.



Say the words. Then circle.



Write ch, sh, s or j and match.

1	icken	
2	op	
3	ell	
4	eese	
5	uice	
6	oun	



3 the Choose and write. Then listen and chant.

jump (x4) shoes Sun

I've got new \_\_\_\_\_! I can \_\_\_\_\_! in the \_\_\_\_\_!



## **Experiment** lab

**SCIENCE: LANDFORMS** 

I will learn about landforms.

#### Circle T (True) or F (False).

Our world has got water and land.
T / F

2 Land is made of rocks.
T / F

Rocks are always the same colour.

4 Hills and mountains are made of water. T/F

5 Tectonic plates are rocks. T / F

6 Tectonic plates are above the Earth. T / F



## **EXPERIMENT TIME**

#### Report

- 1 Answer for you. Write and circle.
- 1 How many towels have you got?
- 2 Do you push the towels?

3 Do the towels go up?


2 Draw your towel mountains.

Then choose for you and write.

don't look like don't move look like move

I think the towels \_\_\_\_\_ mountains.

Tectonic plates \_\_\_\_\_.

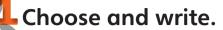




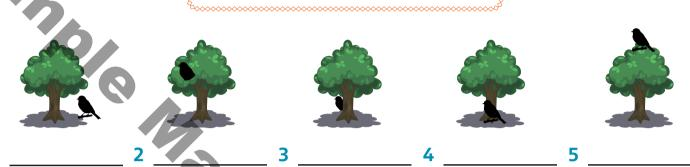
## Language lab 2

GRAMMAR 2: ON, IN, UNDER, NEXT TO, BEHIND ...

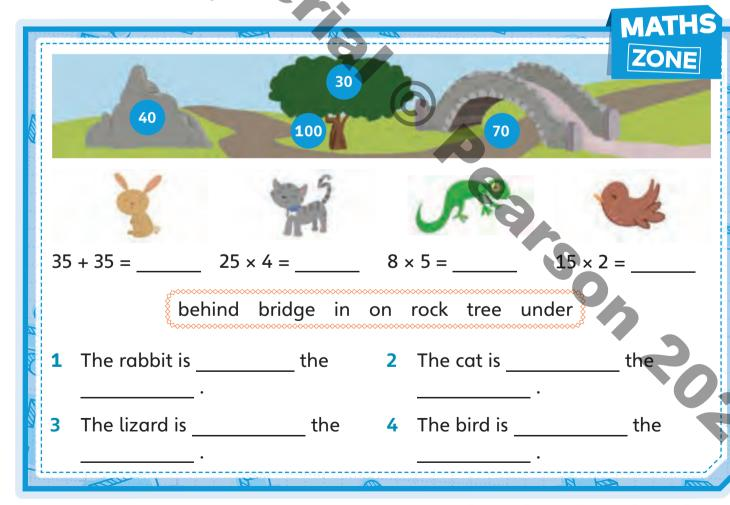
I will use words to describe where things are.

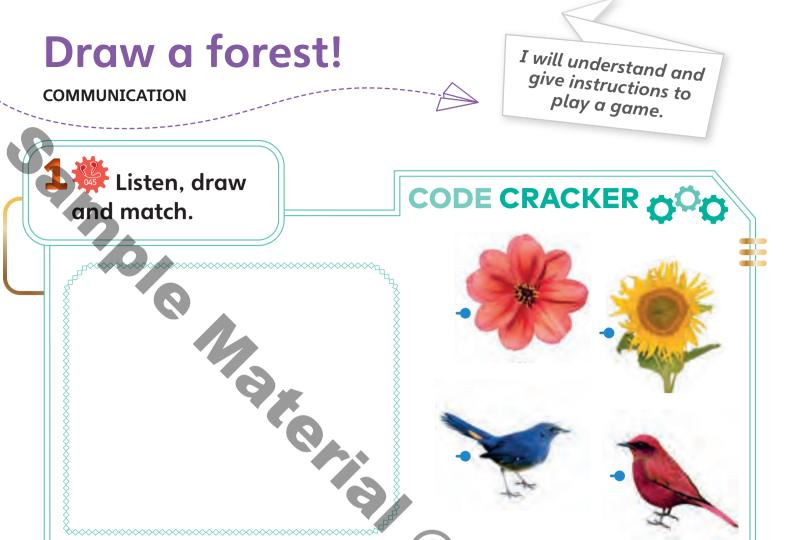


behind in next to on under



Where are they? Do the maths. Then choose and write.





Work with a partner. Choose and tell them where to draw four more things.

> a fish a donkey a boy a river a girl a bridge a hill a path Next to the big tree. Draw a donkey! Okay. Where?

3 Now play the *True or false* game with your partner.

In my picture, the fish is in the small tree!

False!





Make a nature scrapbook

**Project report** 

Write and tick 🗹 or cross 🔀 for your scrapbook.

	What's it called?	A photo	A drawing	A real thing
flower				
tree				
bird				
animal				
	9/3			

## 2 Read and circle for you.

- I like / don't like taking photos.
- I like / don't like drawing animals / birds / flowers.
- I like / don't like learning the names of trees.
- **3** Draw your favourite thing. Then write and circle.

It's a sunflower. It's yellow. It's near my schoo It's beautiful! What is it? What colour is it? Where is it? I think it's fantastic / beautiful

amazing / wonderful.

## 4 Circle eight words. Then find and <u>underline</u> them in 5.

# bridgejumpingdownuptreehillrivermountain

Look, read and match.

My name's Alicia. I'm having fun with my family and friends.









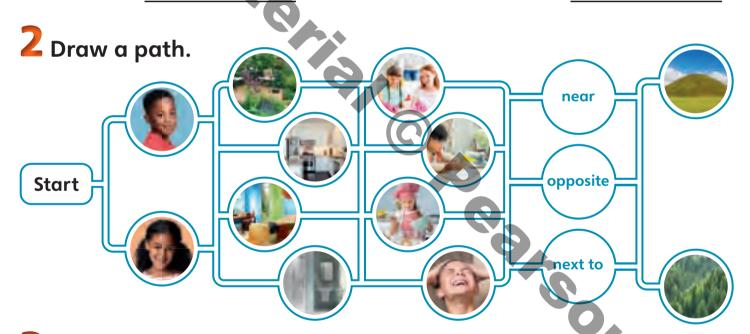
- Look at me! I'm in a tree! I'm climbing up the tree.
- I'm walking on a bridge with my family. The bridge is an old tree! 2 It's above the river.
- I'm jumping with my friends. We're on a hill. Jump, jump, jump! 3
- Look at my sister! She's going down a mountain! She's very happy!
- Complete to describe pictures in 5. Use words from 4.
- The \_\_\_\_\_ is above the \_\_\_\_\_ .
- Alicia and her friends are \_\_\_\_\_ on a \_\_\_\_\_.
- Alicia is climbing \_\_\_\_\_ the \_\_\_\_ .
- Alicia's sister is going a .

# 4 Checkpoint UNITS 7 AND 8



ucjie (nurt) (eetr) (ngimka kngindir) (flte) (xten)

- 1 Is he drinking \_\_\_\_\_\_ ? No, he's \_\_\_\_\_ water.
- 2 Is she \_\_\_\_\_ a cake? Yes, she is.
- 3 Don't \_\_\_\_\_\_ right! Turn \_\_\_\_\_\_.
- 4 Is the bird to the tree? No, it's above the \_\_\_\_\_\_.



## **3** Look at 2. Circle and write. Then ask and answer.

- 1 Who is it? It's \_\_\_\_\_
- 2 Where is he / she? He's / She's
- 3 What's he / she doing? He's / She's
- 4 Where is the house? It's \_\_\_\_\_